TECHNICAL DATA SHEET
COMPARTMENTALISED COLOCATION CABINETS







SPECIFICATIONS



## **NEXPAND**

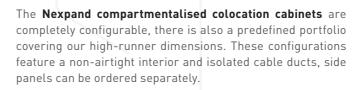
### COMPARTMENTALISED COLOCATION CABINETS

perfectly suited for combining multiple end customers in one cable ducts. There is a space reserved at the top of the cabinet cabinet while keeping them safely separated. We offer a choice for the data center owner, the facility compartment, which between a two and four times compartmentalised cabinet. The can also feature VMRs inside. The colocation cabinets can be compartments are completely individualized with the use of configured in varying heights, widths and depths.

The Nexpand compartmentalised colocation cabinets are fixed plateaus, all have separate and protected data and power

imensions:		
leight	U	42 (2 CMPT) or 47 (2/4 CMPT)
Height	mm	1978 or 2200
Vidth	mm	600 or 800
Depth	mm	1000 or 1200
General:		
Colour		RAL 9003 (white) / RAL 9005 (black) Interior always white for improved visibility
Static load capacity	kg	1000 - evenly distributed as maximum load
Earthing	9	Fully earthed with central earthing point
P grade		IP20
Standards compliancy		IEC-60297-3-109 ; IEC-60297-3-100 IEC-61587-1 Environmental: C1, A1
		Static Load LT1, ST1, NL5
nterior:		
19-inch profiles	pcs	4 • steel, powder coated
Adjustability (depth)		Adjustability in steps of 20mm
U marking		1st U at bottom
Position, front profiles		Pre-mounted 80/200 mm (1000/1200 mm deep) from the front of the door
Position, rear profiles		Pre-mounted at 740 mm pitch
Compartments		
	42 U	2 CMPT - 20 U + Fac.CMPT - 1,5 U
	47 U	2 CMPT - 22 U + Fac.CMPT - 2,5 U
	47 U	4 CMPT - 11 U + Fac. CMPT - 2 U
		*Facility compartment only at top of cabinet
Cable ducts	mm	80 x 40 (depth x width) in 600 width cabinets
	mm	80 x 80 (depth x width) in 800 width cabinets
		Start +20 mm off-center from front of cabinet
Frame:		
Material		Aluminium extrusions
Finishing		Powder coated Powder coated
Front/rear closure:		
Front door		80% perforated single door
Rear door		80% perforated single door
Security		2-Points-Fix-Easy swivel handle with a blind stop, compatible with Euro cylinder locks
Material		Steel
Finishing		Powder coated
Hinges		Reversable and fast replacement • Max. rotation degree 260°
Left/right closure:		
Material		Steel
Finishing		Powder coated
Roof:		
Fixed layout		Front/Rear with cover panels per 200/300 mm (1000/1200 mm deep)
Modularity		Modular inserts per 100mm. Brush predefined option
Inserts		
Cover panels		Possibility to 'break' 1x200 mm to 2x100 mm • Material: ABS • Flammability: UL 94 V-0
Cable entry guides		Material: ABS • Flammability: UL 94 V-0
Brushes		Material: Polyamide 6 • Flammability: UL 94 HB





#### **SIDE PANEL**

A side panel is specially used for end-of-row applications, this makes even more sense for colocation solutions since sides are closed by default due to the colocation construction. Side panels provide you with a high quality aesthetic finishing. Fullheight side panels are compatible, equipped with quarter turn square locks.

#### **AIRFLOW MANAGEMENT**


Airflow management is the efficient guidance of the various airflows in data centers to keep the cold and hot air separated optimally. To optimize that cooling process, air leakage and recirculation must be minimized by using an airtight colocation interior. These can be chosen when configuring your colocation solution, not included in the predefined configurations offered. Even when adjusting the 19" profiles the air tightness is guaranteed. The 800mm wide side-skirts feature cable throughput possibilities in the area next to the 19" profiles.

#### **CABLE MANAGEMENT**

Each compartment has its own vertical cable ducts to ensure separated cable routing. Both connectivity and power can be routed through a dedicated cable duct. A cabinet with 4 compartments shall have 1 cable duct on each side. A cabinet with 2 compartments shall have 2 cable duct on each side.












### COMPARTMENTALISED COLOCATION CABINETS

### **General features**

#### **FRAME**

- Light and solid aluminium frame with the capability to handle 1000 kg of static load.
- VMRs feature great flexibility in the depth direction in steps of 20mm.
- For 1000 mm deep cabinets the front VMRs can be placed in a range of 80 to 180 mm from the front door and ensure 740 mm distance with rear VMRs.
- For 1200 mm deep cabinets the front VMRs can be placed in a range of 180 to 280 mm from the front door and ensure 740 mm distance with rear VMRs.
- Threaded mounting rails in width, depth and height direction enable stepless adjustibility for most accessories.
- Nearly all accessories and components accessible from inside of the cabinet.
- Next-level energy efficiency is possible with the use of airtight colocation interior and VMRs.









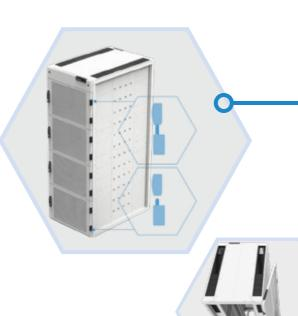


#### **ROOF**

- Solid platform for installation top of cabinet infrastructure.
- Roof inserts follow a multiple of 100 mm.
- Nearly full-depth cut-out.
- Optimal accessibility for cabling right on top of cable duct.
- Cover plates to provide best airtight solution by default where cable ducts are not located.
- Cable pull relief available.
- Cable dividers on top of cabinet follow the same modularity as the inserts.
  - Extendable per cabinet to create a duct system.
  - Cover plates and end covers available for dust/debris protection and airtight solutions.
  - Powder coated in same color as cabinet.
- Roof is compliant with hot/cold aisle containment.







#### **DOOR**


- Predefined position for identification.
   Place serial numbers, barcodes or QR codes to code and personalize your cabinets.
- Clean and minimalistic design.
- $\blacksquare$  Easy door instalation.
- High level perforation.
- Sizes for 2 and 4 compartments.
- Full integration of the locking mechanism and cabling.
- High level access security.
- Support of different types of locking possible.
- Replacement of locking through detachable cover plate rear.
- Door reversible (left/right hinged).
- Door can open 165° in case of bayed cabinets.
- Door can open 260° in case of stand-alone cabinets.





### COMPARTMENTALISED COLOCATION CABINETS

## **Unique features**

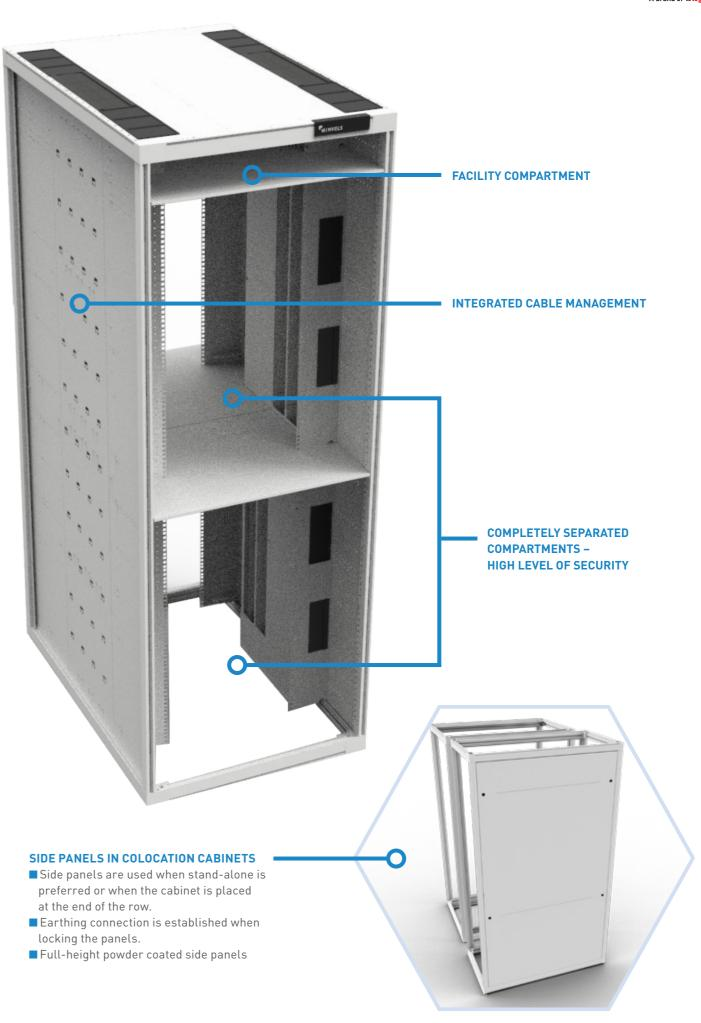


#### COLOCATION CABINETS WITH AIRTIGHT INTERIOR

- Best in class air tightness.
- Sealing cabinet-to-cabinet is optional.
- Sealing cabinet-to-floor and cabinet-to-aisle containment is optional
- Various VMRs options:
  - Airtight VMRs do not allow cable management accessories on the VMR.
  - Non-airtight VMRs allow cable management accessories.
- Brushes, foam or cover plates can be used to upgrade the airtightness of the solution where cables are not present.

### CABLE DUCT IN COLOCATION CABINETS

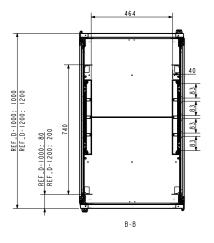
- Fixed position inside the frame.
- Enclosed and individual solution for each customer.
- Multifunctional cable duct to organise your cabling
  - Using tie-wraps and/or velcro

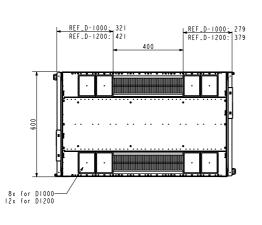


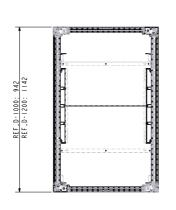


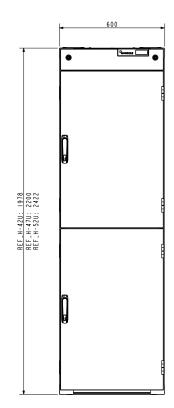


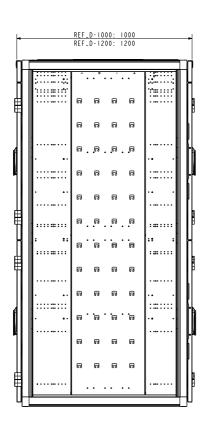
### COLOCATION CABINETS - TWO COMPARTMENTS - 600MM

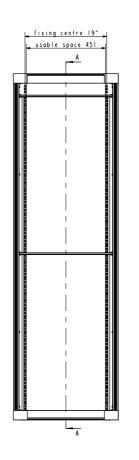


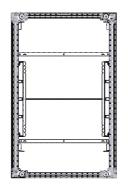


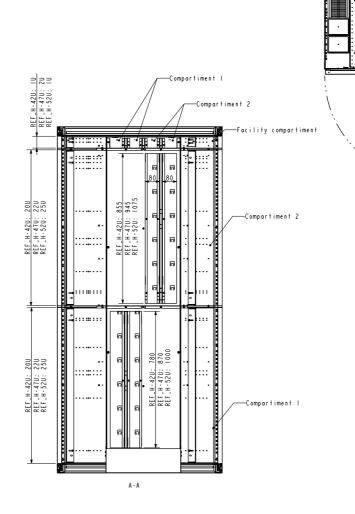






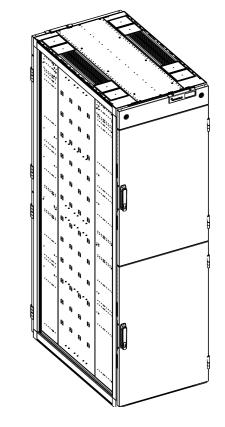


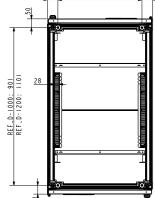




—Cabinet height REF\_H (XX U) —Cabinet depth REF\_D (XX x 100mm) —Cabinet width REF\_W (XX x 100mm) —2 Compartiments REF\_C Nexpand colocation

Article numbers: B120X-06 XX XX-A02

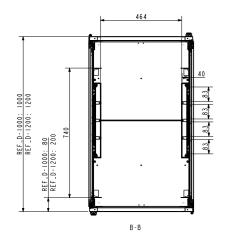


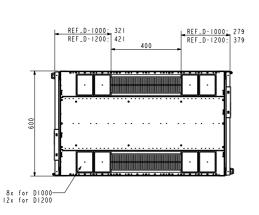






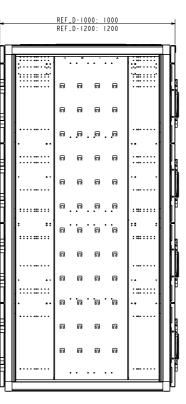
### COLOCATION CABINETS - FOUR COMPARTMENTS - 600MM

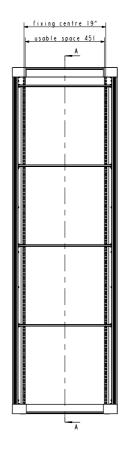


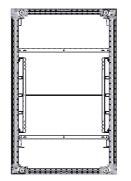


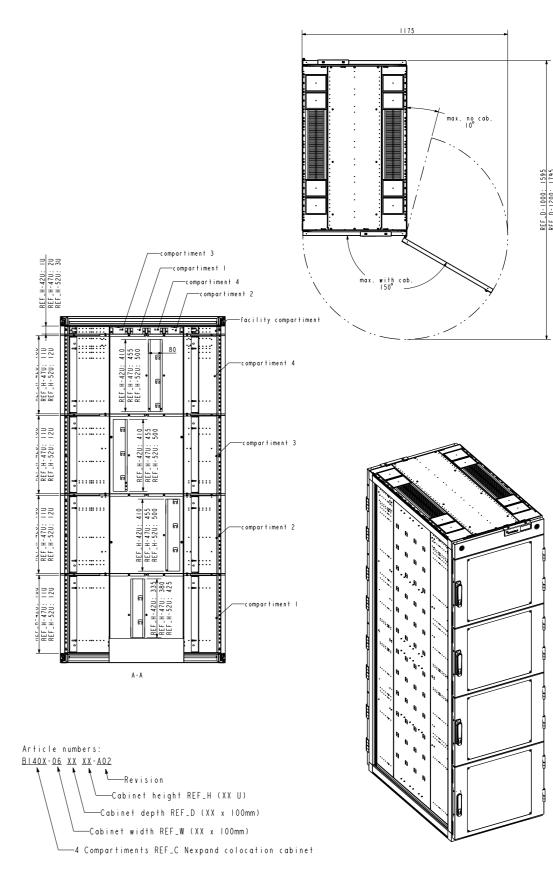
REF_D-1000: 942 REF_D-1200: 1142			
	- 	 <del></del>	∭ ō

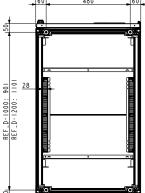
	600
REF_H-42U: 1978 REF_H-47U: 2200 REF_H-52U: 2422	
REF_H- REF_H- REF_H-	







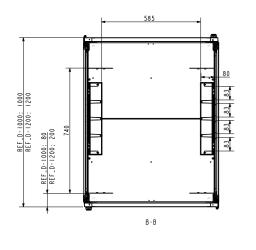


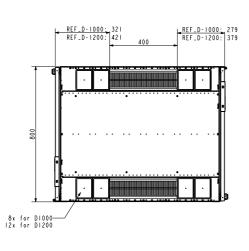


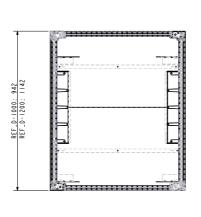


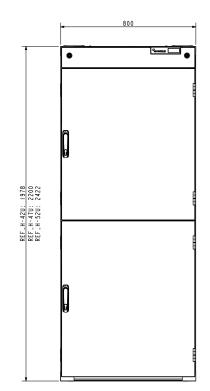


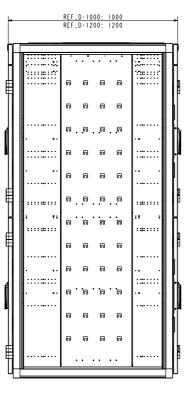
### COLOCATION CABINETS - TWO COMPARTMENTS - 800MM

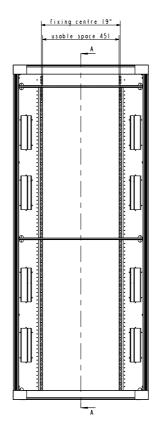


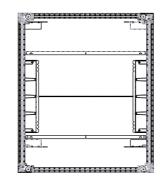


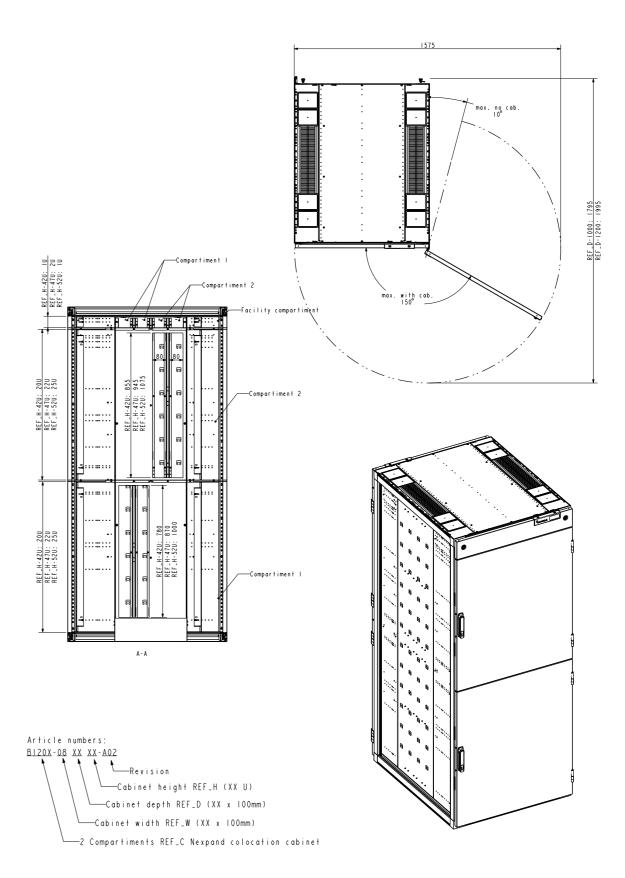


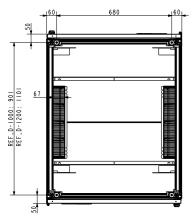








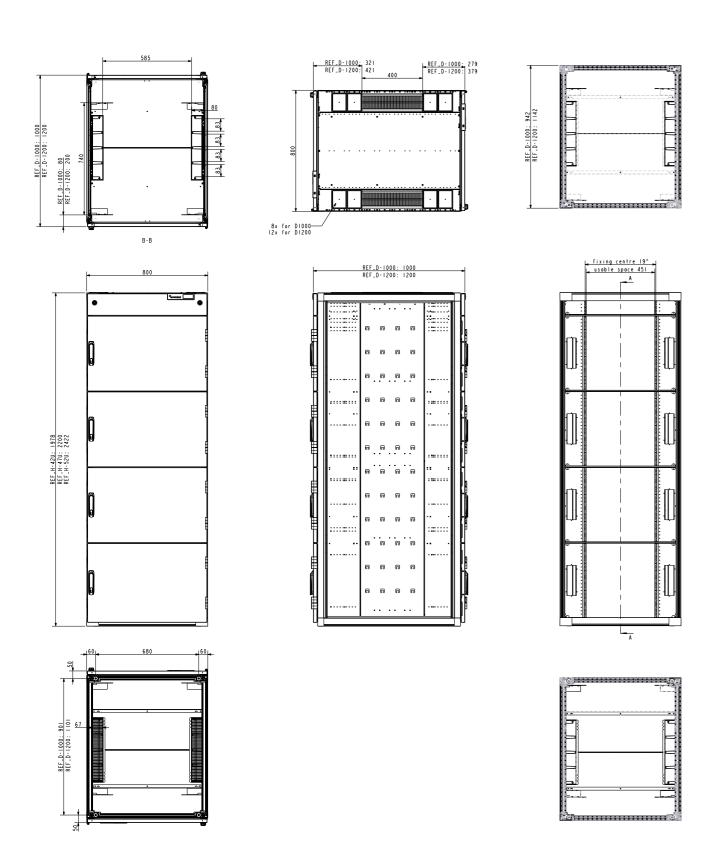


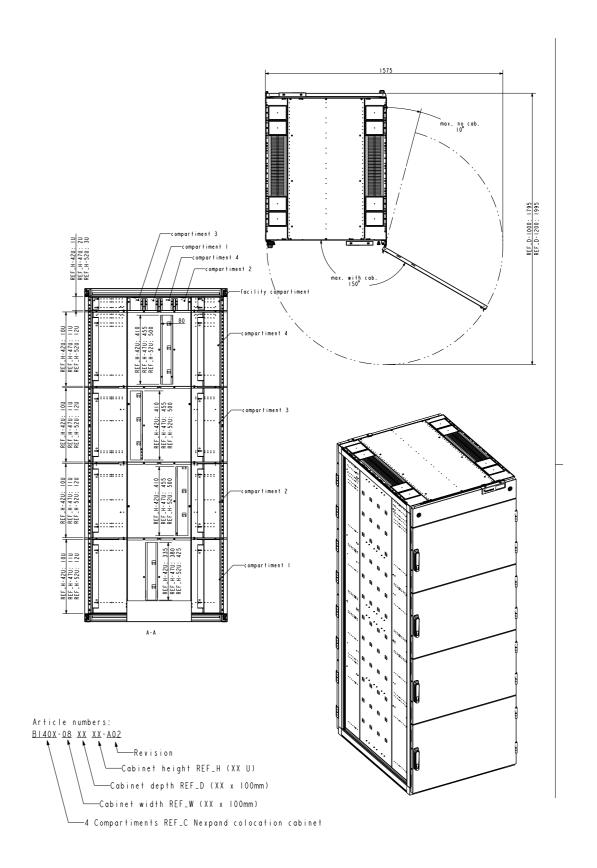






## COLOCATION CABINETS - FOUR COMPARTMENTS - 800MM





15





## **Colocation cabinets**


• 2 Compartments

#### SPECIFICATIONS OF THE COLOCATION CABINET

- ■Standard 19" profiles
- ■Leveling feet are included
- Baying set is included
- Roof has a cut-out in the middle which is covered with blindplates
- The cut-out on the left and right side is covered with brushes for cable entry, the rest is filled with blind plates
- Doors are provided with blind stops
- Default hinge direction is on the right side
- Side panels are not included

### **Colocation cabinets**

On www.minkels.com/technical-datasheets you will find the technical data sheets containing different Nexpand cabinets. If you do not find the information you are looking for in these We will be happy to help you! You can find the contact details on the back side of this technical datasheet.







600 mm 800 mm

# • 4 Compartments






600 mm

800 mm

Number of compartments	Height	Width (mm)	Depth (mm)	Black (RAL 9005)	White (RAL 9003)
2	42 U	800	1000	B1209-081042-000278	B1204-081042-000278

Number of compartments	Height	Width (mm)	Depth (mm)	Black (RAL 9005)	White (RAL 9003)
	/00	1000	B1209-061047-000273	B1204-061047-000273	
2	2 47 U	600	1200	B1209-061247-000274	B1204-061247-000274
2		800	1000	B1209-081047-000276	B1204-081047-000276
			1200	B1209-081247-000275	B1204-081247-000275

Number of compartments	Height	Width (mm)	Depth (mm)	Black (RAL 9005)	White (RAL 9003)	
	/00	1000	B1409-061047-000279	B1404-061047-000279		
,	47 U	600	1200	B1409-061247-000277	B1404-061247-000277	
4		4/0	800	1000	B1409-081047-000281	B1404-081047-000281
		800	1200	B1409-081247-000280	B1404-081247-000280	



### **FOLLOW US ON**

- www minkels.com
- youtube.com/c/minkelshq
- twitter.com/minkels\_hq
- f facebook.com/minkels
- in linkedin.com/company/minkels



#### MINKELS HEADQUARTERS & INTERNATIONAL

Eisenhowerweg 12 P.O. Box 28 5460 AA Veghel t. +31 (0)413 311 100 info@minkels.com